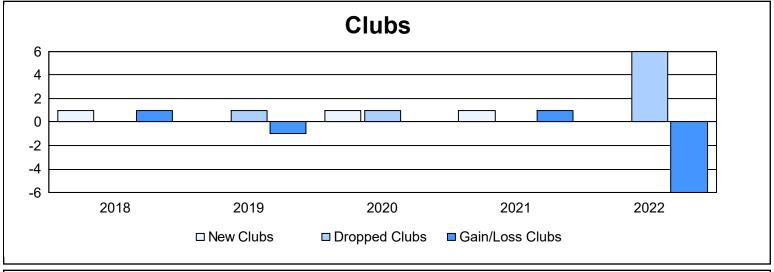
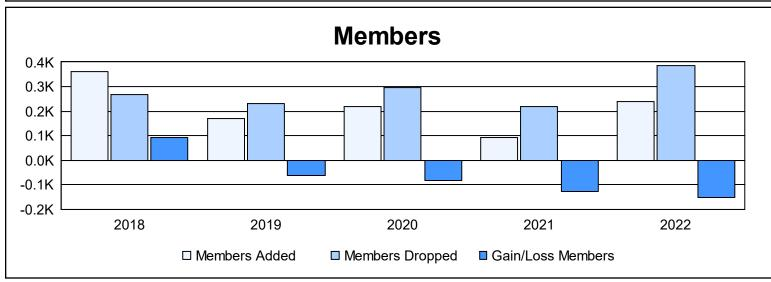
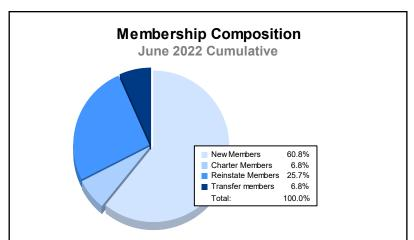
District LD 7

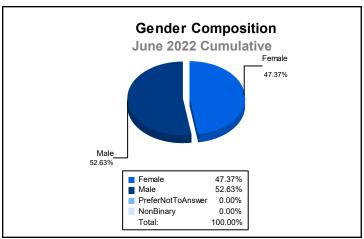
As of June 2022 Cumulative

| Year | New Clubs | Dropped Clubs | Gain/ Loss Clubs | New Members | Charter Members | Reinstate Members | Transfer Members | Total Member Added | Total Members Dropped | Gain/ Loss Members |
|-----------|--------------|------------------|------------------------|----------------|--------------------|----------------------|---------------------|--------------------------|-----------------------------|--------------------------|
| 2017-2018 | 1 | 0 | 1 | 327 | 25 | 6 | 5 | 363 | 269 | 94 |
| 2018-2019 | 0 | 1 | -1 | 166 | 3 | 0 | 2 | 171 | 232 | -61 |
| 2019-2020 | 1 | 1 | 0 | 179 | 23 | 5 | 10 | 217 | 298 | -81 |
| 2020-2021 | 1 | 0 | 1 | 55 | 28 | 5 | 3 | 91 | 218 | -127 |
| 2021-2022 | 0 | 6 | -6 | 144 | 16 | 61 | 16 | 237 | 387 | -150 |
| Average | 1 | 2 | -1 | 174 | 19 | 15 | 7 | 216 | 281 | -65 |









MBR0065 Page 2 of 2 4/10/2023 8:12:30AM